Pain – Treatment: The use of Masterpoints

LU 7 – Master P. of head and neck, opens CV

LI 11 – Pain/inflamation forelimb, head and neck

LI 10 – endurance P. forelimb, tonifies and removes obstructions

PC 6 – Master P. of chest and cran. abdomen, pain suppression, regulates and calms

LI 4 – Master P. for face and mouth, pain in general esp. forelimb and neck, calms

GV 3 – Pain lumbosacral and hindlimbs, musculoskeletal, neurological.....

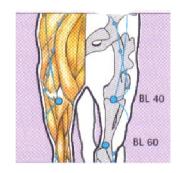
BL 40 – Master P. of caudal back and hip region

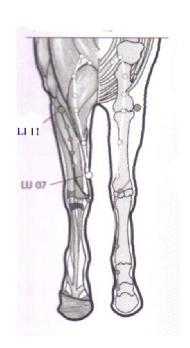
Bl 60 – "Aspirin P.", any problems entire back, head, neck, hindlimbs

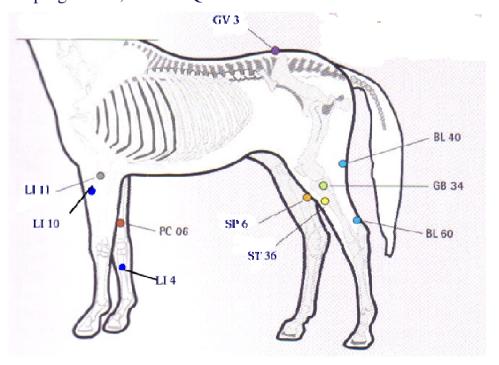
GB 34 – Influential P. for sinews, tendon and muscleproblems in general

SP 6 – Master P. of caud. abdomen and urogenitial, removes obstructions

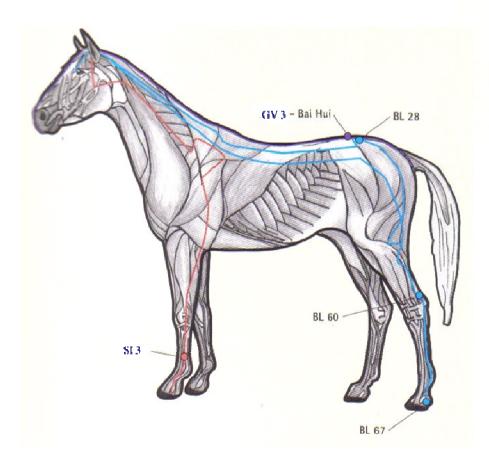
ST 36 – Master P. of abdomen and gastrointestinal, "Doping Point", tonifies Qi and blood



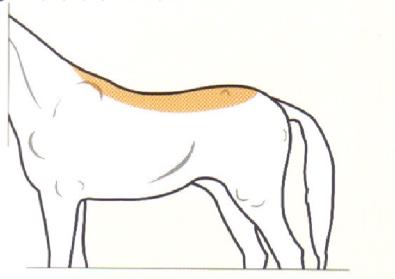




Treatment of Back - pain



Search painfocus and treat with best resonance frequence Nogier A, C, E, F, Bahr 1, 8.



SI 3: opens the GV-Vessel in the middleline of the back, releaves pain and spasmus

GV 3: as central TP here, relaxes and works antiinflamatoric

BL 28: – Shu P. BL-Vessel, relaxes glutealmuscles and ileosacral-articulation

BL 60: as Master P. for pain in hindlimb, "Aspirin P."

BL 62: – Couple P. for GV, relaxes, removes obstructions along the whole BL-Vessel

Bl 67: removes obstructions along the whole BL-Vessel

Treatment Neck - problems

GV 20: strong influence on Yang, relaxes, calms, eliminates pain and obstructions

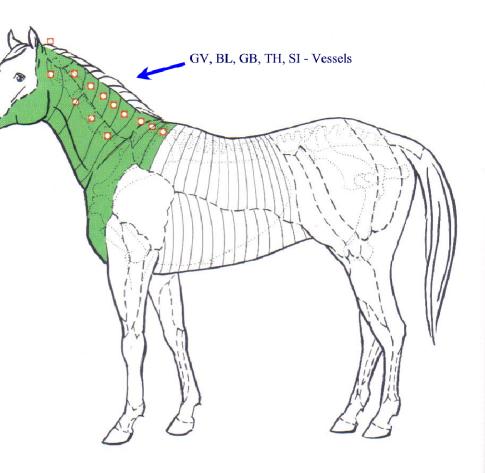
GV 14: Meetig P. of all Yang vessels, dispels pain, clears, calms, tonifies Yang, regulates Qi

GB 20: dispels pain and cold from head and neck, relaxes

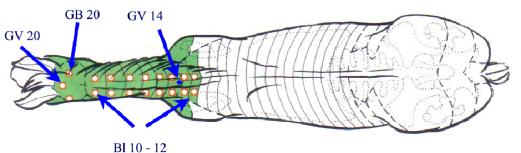
BL 10: dispels pain and clears, removes obstructions of the BL-vessel, cervical, shoulder and backproblems

BL 11: Influential P. for bone, neck and shoulder problems, generalized muscle pain, contracted tendons

BL 12: eliminates pain (wind), cervical and backproblems



Search painfocus and treat with best resonance frequence Nogier A, C, E, F, Bahr 1, 8.

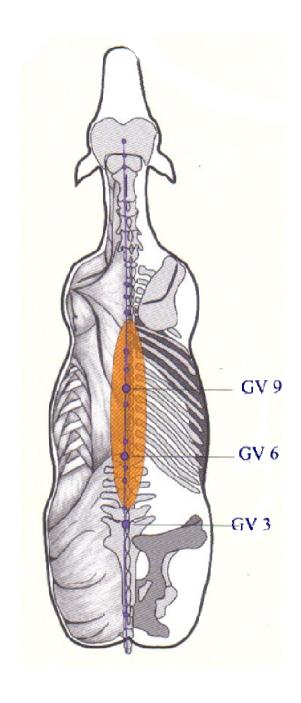


Treatment of kissing spines

Search the painfocus and treat with best resonance frequence: Nogier A, C, E

GV 3, 6, 9: relaxing, anti-inflamatoric

Remember about: SI 3, BL60/62/67, GB 34, BL 40, LU 7



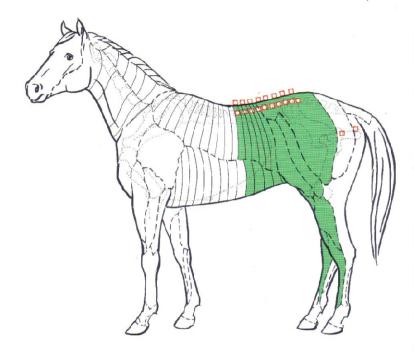
Treatment of caudal backpain

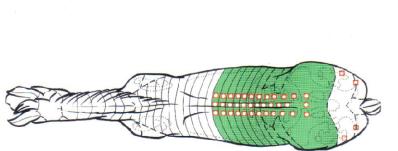
Search the painfocus and treat with best resonance frequence: Nogier A, C, E Related meridians are GV-, BL-, GB-Vessel

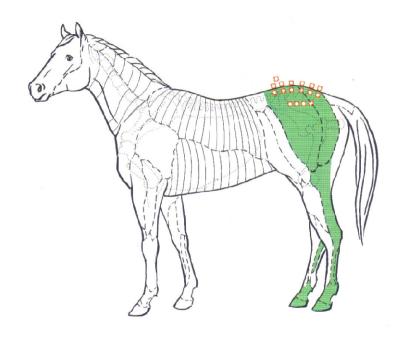
GV 3, 6: relaxing, anti-inflamatoric

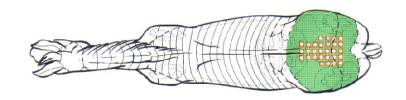
Remember about: SI 3, BL60/62/67, GB 34/GB 41, BL 25-30, BL 35-38,

BL 39/40, ST 36

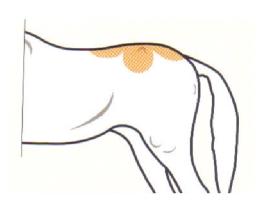








Treatment of ileosacral-pain



Search the painfocus and treat with best resonance frequence:

Nogier A, C, E; Bahr 1, 8; Related meridians are GV-, BL-, GB-Vessel

Remember about previous mentioned points. GV 2-3: relaxing, anti-inflamatoric

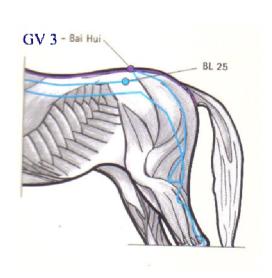
BL 25/28: takes sacroiliac and sciatic pain (BL 25-30, BL31-34 as local points)

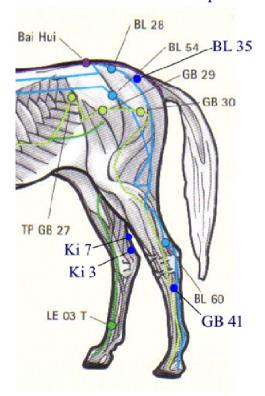
GB 27/29/30, BL54: relaxing of gluteal muscle groupe; BL 35: supports lumbal-region; BL 60: Master P. for pain in hindlimbs, "Aspirinpoint"

Le 3: Regulates liver, supports muscles, relaxes spasmen; in general joint paint conditions combinate with Li 4.

Ki 3/7: tonifies kidney, caudal backpain conditions

GB 41: opens belt-vessel, all kind of caudalback and hindlimb problems





Search the painfocus and treat with best resonance frequence:

Nogier A, C, E; Bahr 1, 8; Related meridians are BL-, GB-Vessel

Remember about previous mentioned points. GV 2-3: relaxing, anti-inflamatoric

GB-DTC: local point on belt-vessel, any problems of pelvis, hip, ileosacral;

GB 27/29/30, BL54: are localpoints for the hip and relaxing the gluteal muscle

groupe; BL 60: Master P. for pain in hindlimbs, "Aspirinpoint"

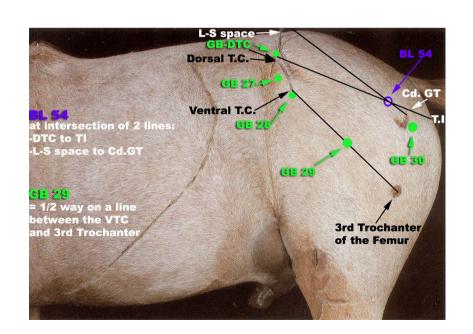
BL 40 – Master P. of caudal back and hip region

GB 34 – Influential P. for sinews, tendon and muscleproblems in general

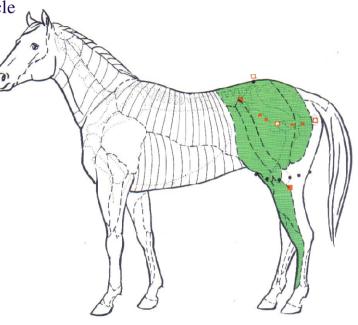
ST 36 – Master P. of abdomen and gastrointestinal,

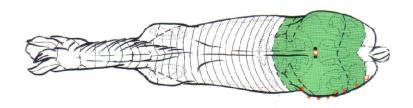
"Doping Point", tonifies Qi and blood

GB 41: opens belt-vessel, all kind of caudalback and hindlimb problems

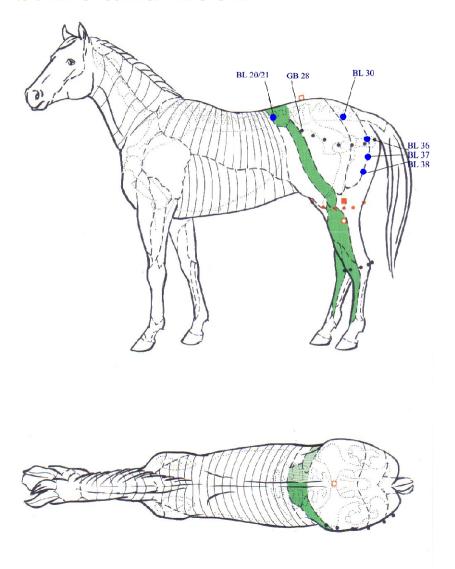


Treatment of hip





Treatment of stifle and hock



B1 20/21, GB 28, BL 30, BL 36 – 38 are so called indicator points for stifle-problems

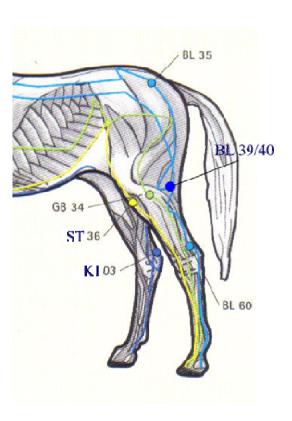
Pain reactions on BL 35, BL 39/40 are more indicating

Treat local and the sensibel areas in dermatom and Meridians with best resonance frequence:

Nogier A, C, E; Bahr 1, 8;

a hock-problem

Remember about previous mentioned points!



Treatment of Tendonproblems

Treat local and the sensibel areas with best resonance frequence:

Nogier A (anti-inflamatoric), B (tendon), C; Bahr 1, 8;

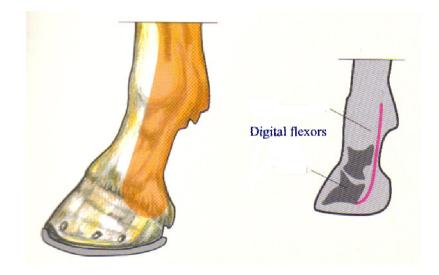
GV 3: relaxes and works antiinflamatoric

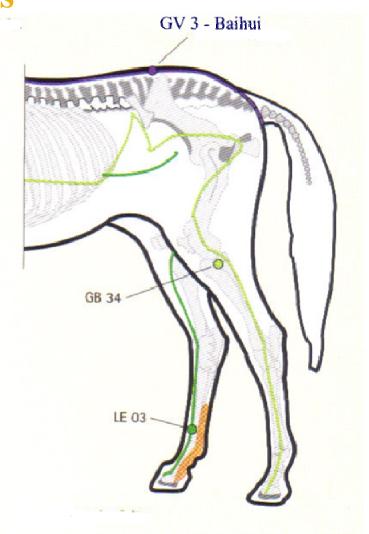
GB 34 – Influential P. for sinews,

tendon and muscleproblems in general

Le 3: Regulates liver, supports muscles, relaxes spasmen;

.....





Treat local and the sensibel areas with best resonance frequence:

Treatment of Laminitis (chron.)

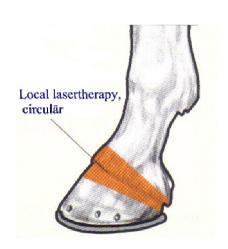
Nogier A (anti-inflamatoric), C (articulation); Bahr 1, 8; TH 1/3/5- taking heat and pain from hoof and meridian PC 9/6- taking pain and inflamation from med forelimb and calms

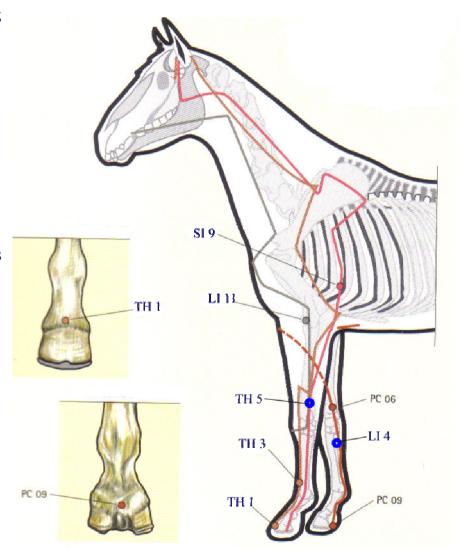
LI 11 – Pain/inflamation forelimb, head and neck,

LI 10 – endurance P. forelimb, tonifies and removes obstructions

LI 4 – Master P. for pain in forelimb and neck, calms

SI 9- relaxing of triceps-muscles and forelimb extensors





Case: Treatment of inflamatoric process at front-hoofs

Picture 1:

Thermographie shows a acute process at left front hoof,

leftfront 26,5 Cels.; rightfront 14,3 Cels;

Temperature-Diff: 12,2 degrees.

Therapie: local lasertreatment with Nogier A + Bahr 1,8 about 20 min.; plus laseracupuncture

Nogier A (anti-inflamatoric),

Bahr 1(deep pathological), 8(pain);

Picture 2 has been taken directly after the treatment: rightfront has nearly same temperature than before, 13,7 Cels.;

at the treated leftfront the temperature has dropped about 5,5 degree on 21,0 Cels.;

Temperature-Diff now: 7,3 degrees.

